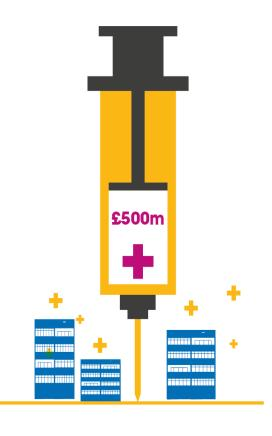


Improving Healthcare Together 2020 to 2030
Merton, Sutton and Surrey Downs Clinical Commissioning
Groups

# £500 million allocated to improve the current buildings at Epsom and St Helier hospitals and build a new specialist emergency care hospital

#### Our proposals

- ୍ତୁ 85% of services will stay at Epsom and St Helier hospitals = care for over 700,000 patients a year
- Epsom and St Helier hospitals stay open 24/7 365 days a year under all options
- PLUS a brand new specialist emergency hospital in new stateof-the-art buildings
- Minimum £80m investment in Epsom and St Helier hospital buildings
- New hospital could be built at Epsom or St Helier but Sutton is our preferred option



# Case for change



## Quality

Patients at Epsom and St Helier hospitals do not always receive the level of care that they need and deserve

- Some key services do not meet agreed national clinical standards
- Shortage of doctors and specialist clinical staff
- The Care Quality Commission (CQC), rates both Epsom and St Helier hospitals as 'requires improvement' for emergency services.



## Buildings

The hospital buildings are very old and are not fit for delivering 21st century healthcare

- Not enough single rooms
- Hospital buildings are not all connected
- Lifts are old and too small; when they break, patients are moved around the hospitals in ambulances
- Old buildings are difficult to keep clean and work in safely - emergency repairs are needed just to keep patients dry and warm.



### **Finances**

The issues with quality and buildings mean we have major financial challenges

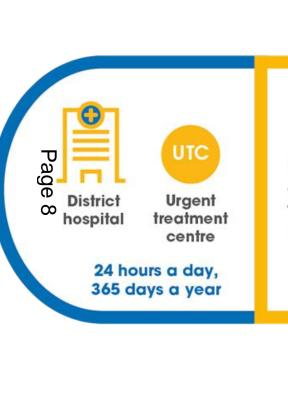
- Our hospitals are spending more than they can afford on temporary staff to protect quality
- Our hospitals are spending more than they can afford on upkeep of old buildings
- If these issues get worse it will get even more difficult to pay for new buildings and run our hospitals safely.



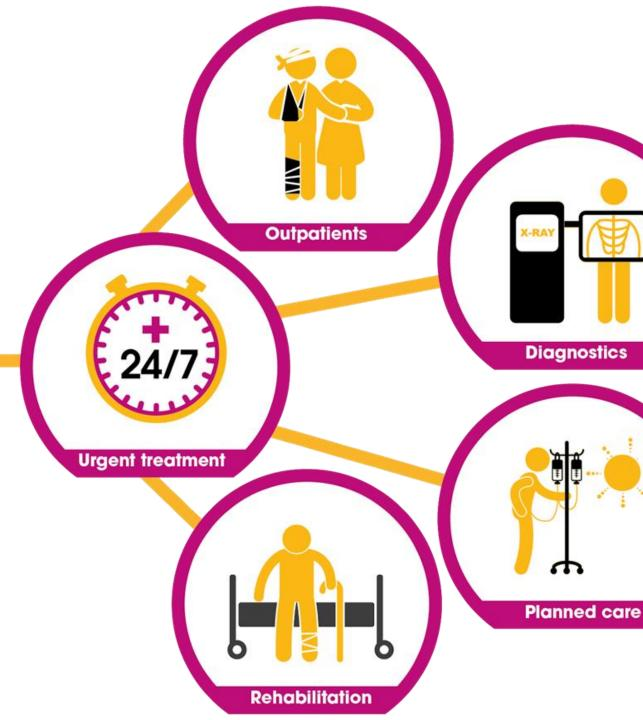
# Our proposed clinical model



## District hospital



Epsom and St Helier hospitals would continue providing these district hospital services



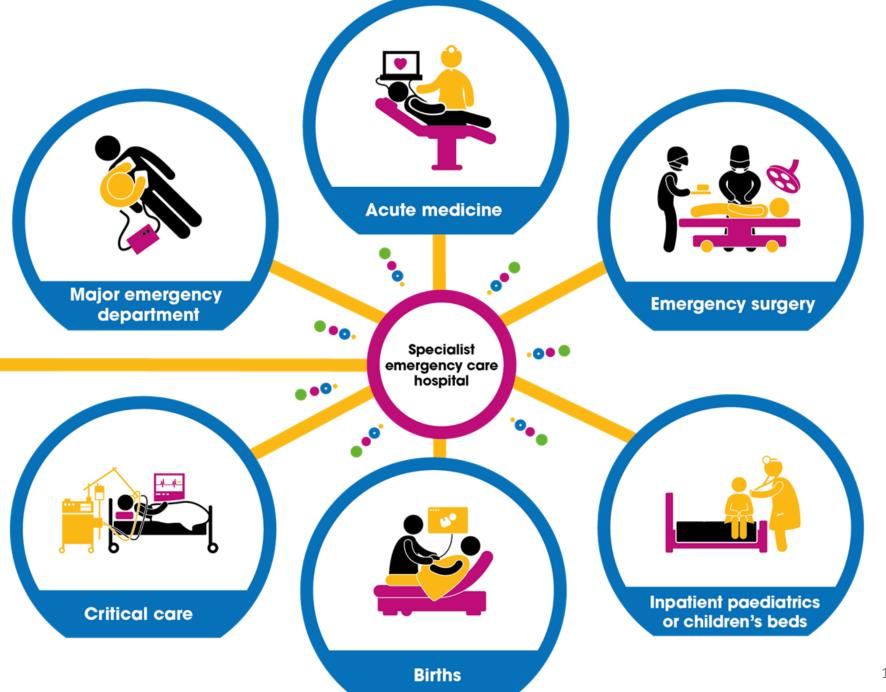
# Urgent treatment centres

- Treat two out of three people who currently attend A&E
- Open 24 hours a day, every day of the week
- Staffed by doctors and emergency care nurses
- Provide urgent and emergency care for people who make their own way to hospital.



# Specialist care

We want to
bring together at
one site (Epsom,
St Helier or Sutton)
six core (major)
services for the
most unwell patients
and those who
need more
specialist care



# **Examples of what changes would mean**

Situation	District hospital	Specialist emergency care hospital
My 11-year-old son has fallen off his bike and has a swollen ankle	<b>1</b>	
My adult sister has an outpatient appointment	<b>1</b>	
<sup>Φ</sup> My grandma has to have an X-ray		
My mum needs to have a day case surgery	<b>1</b>	
My great uncle is recovering from a heart attack and needs to stay in hospital but is now stable	•	
I have a scan booked in with my midwife	<b>1</b>	
My daughter has a leg injury and needs emergency surgery		4
My pregnant sister is having a hospital birth		4
My child is poorly and needs to stay in hospital overnight		11

# Site options



### Our proposed options

We concluded that there are three possible options **Epsom Hospital** St Helier Hospital **Sutton Hospital Epsom** as the site of the **SECH** specialist emergency UTC care hospital St Helier as the site of the specialist emergency care hospital Sutton as the site of the **SECH** specialist emergency care hospital

### Criteria for assessing the options




#### **Quality of care**

Would it improve safety and quality



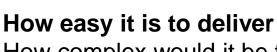
#### Access, including travel

What would the effect be on travel and accessibility?



#### Long-term clinical sustainability

Does it improve access to urgent and emergency care?



How complex would it be to build and how long would it take?



#### Meeting the health needs of local people

What would the effect be on older people and people from deprived communities?



#### Fit with the NHS Long Term Plan

Would it fit with the NHS Long Term Plan?



#### **Finance**

What is the cost to build and the long-term financial benefit to the NHS over 50 years, which is the planned lifetime of hospital buildings?

# Page 15

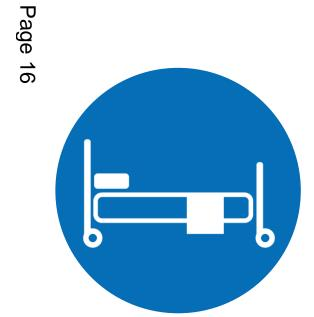
# Sutton is our preferred option as the site of the specialist emergency care hospital

- Smallest increase in average travel time. Fewer local people would have to travel further.
- Easiest to build. Would take four years to build.
- Best value to the taxpayer. It is the most expensive to build because it has the most new buildings but it keeps the most patients in the area and there are extra benefits of being co-located with the Royal Marsden.
- All three options can be delivered by the NHS.

# What does this mean for...







**Bed analysis** 



**Travel times** 



Other local hospitals

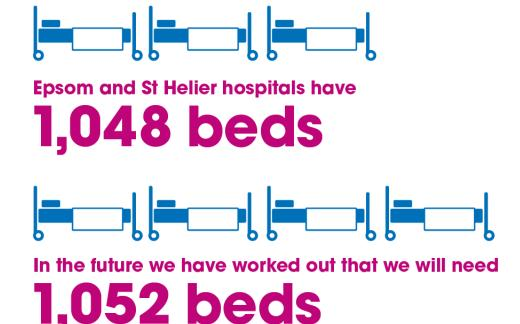


Page 17

## **Bed analysis**

#### A small increase in the number of beds we have now

- This is based on what we need for our communities and changes in treatment and technology
- The number of beds needed at each hospital will change depending on which option is chosen
- There is much more detail on page 45 of our consultation document.





### **Travel times**

#### Travel times are relatively low and only small differences between options

 99.7% of patients within Surrey Downs, Sutton and Merton area will be able to access major acute services within 30 minutes by either car or blue light ambulance (based on morning weekday rush hour)

 As all options involve moving major services from two sites to one, some patients will have longer journeys.

	Before any change	If specialist emergency care hospital is located at Epsom	If specialist emergency care hospital is located at St Helier	If specialist emergency care hospit is located at Sutton
Car	99.7%	99.7%	99.2%	99.7%
ice lic	99.7%	99.7%	99.7%	99.7%
ort	68.9%	49.1%	53.0%	58.7%



Page 19

## Impact on other local hospitals

We worked closely with five NHS hospital trusts (Kingston, Croydon, St George's, Guildford, and Redhill) and Ambulance Services

- All indicated that with the right additional support in place, all options are possible for the new specialist emergency care hospital.
- Epsom option has the greatest impact on other local hospitals
- St Helier Hospital option has the second greatest impact on local hospitals
- The Sutton option would have the lowest effect on local hospitals
- There is much more detail on page 41 of our consultation document.





# We want to know what you think

## Tell us what you think?

- Q1 Our model of care
- Q2 The locations of the specialist emergency care hospital
- Q3 Travel and transport
- Q4 Impact on you and your family
- Q5 Impact on you and your family
- Q6 Other solutions we should consider

# Have your say

Come to any of our local listening events to tell us your views

Temail hello@improvinghealthcaretogether.org.uk

Twitter @IHTogether

**⊗Facebook** @ImprovingHealthcareTogether

**Call** 02038 800 271

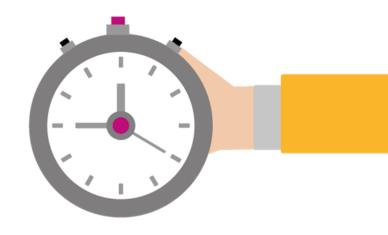
**Text** 07500 063191

Write to us Opinion Research Services,

FREEPOST SS1018,

PO Box 530, Swansea,

SA1 1ZL



Consultation closes
1 April 2020

For all the consultation and event information and to fill in the questionnaire:

www.improvinghealthcaretogether.org.uk/consultation

# Additional slides

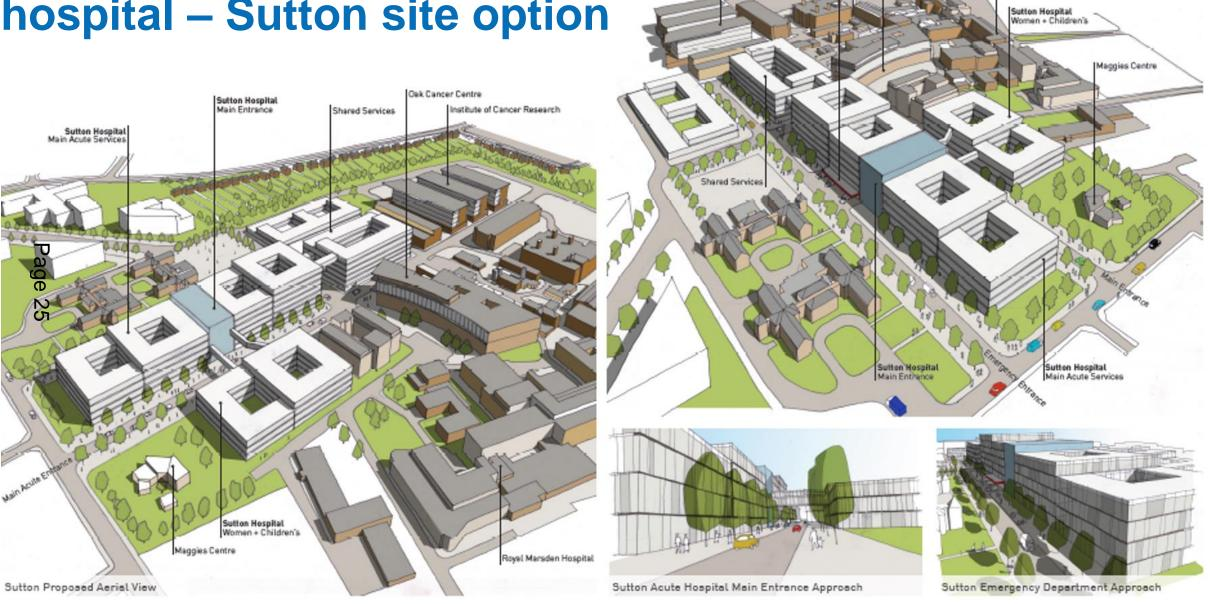




While the total number of beds are expected to be the same across all options, the hospitals where these beds are needed is different by option.

	Major acute site	Epsom	St Helier	Sutton	Other providers	Total beds needed for the population
Page 24	Current beds	454	594	-	-	1,048
	Epsom (25/26)	634	213	_	205	1,052
	St Helier (25/26)	277	694	_	81	1,052
	Sutton (25/26)	285	221	496	50	1,052

Specialist emergency care hospital – Sutton site option



Institute of Cancer Research

Sutten Hospital

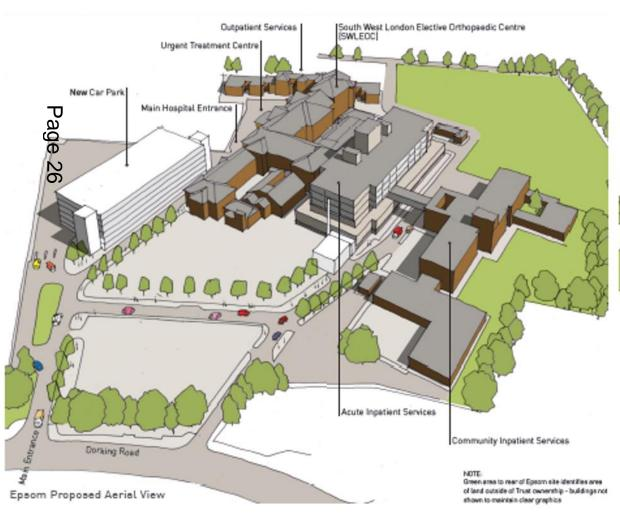
**Emergency Department** 

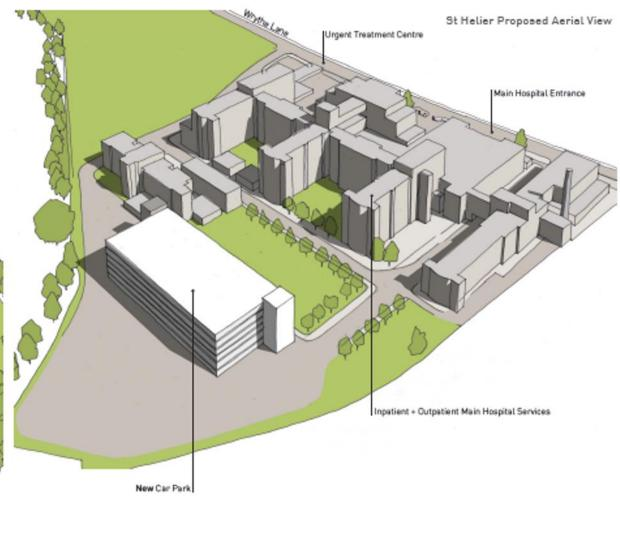
Oak Cancer Centre

Sutton Proposed Aerial View

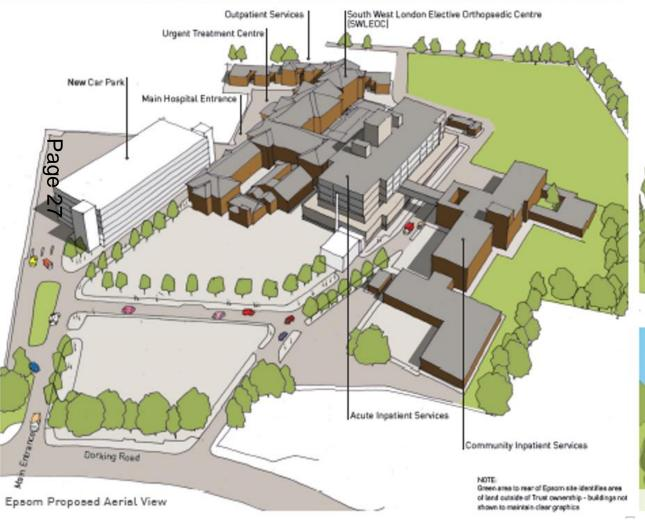
Royal Maraden Hospital

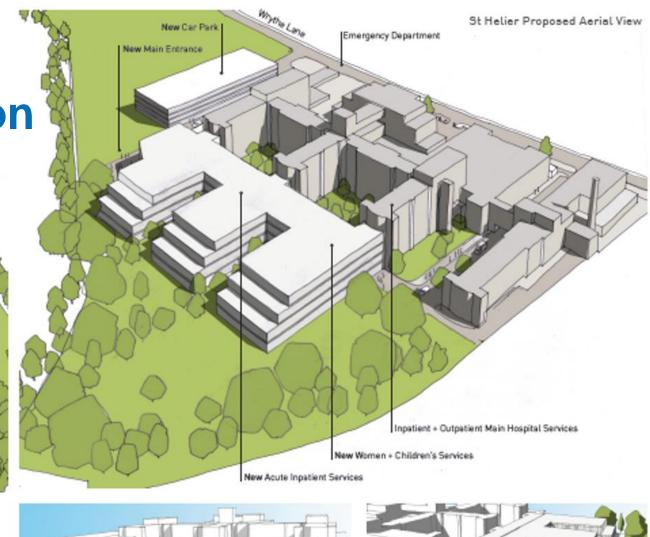
**Epsom and St Helier Hospitals – Sutton site option** 





Specialist emergency care hospital – St Helier site option









### Specialist emergency care hospital – Epsom site option

